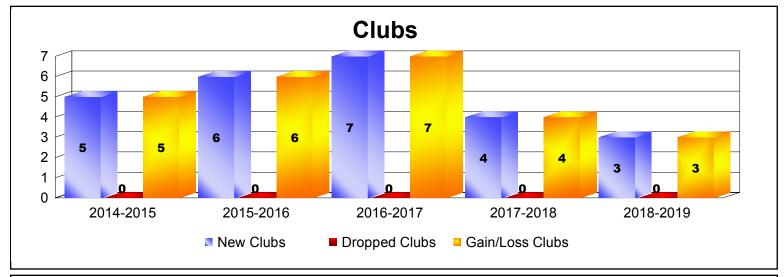
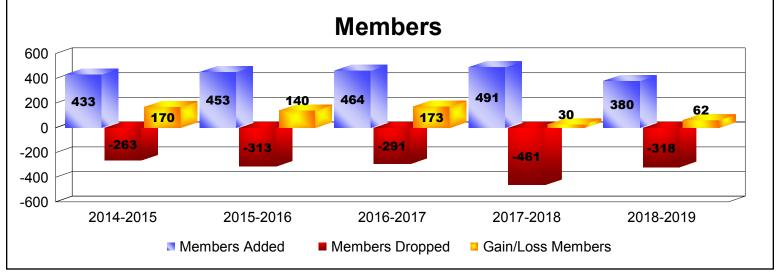
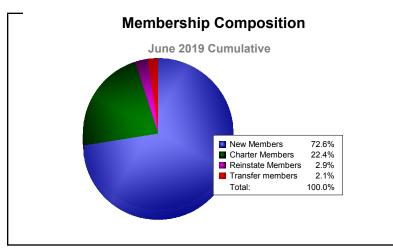
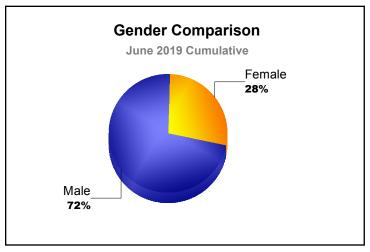
Year	New Clubs	Dropped Clubs	Gain/ Loss Clubs	New Members	Charter Members	Reinstate Members	Transfer Members	Total Member Added	Total Members Dropped	Gain/ Loss Members
2014-2015	5	0	5	295	117	7	14	433	-263	170
2015-2016	6	0	6	266	163	12	12	453	-313	140
2016-2017	7	0	7	253	197	8	6	464	-291	173
2017-2018	4	0	4	353	124	10	4	491	-461	30
2018-2019	3	0	3	276	85	11	8	380	-318	62
Average	5	0	5	289	137	10	9	444	-329	115





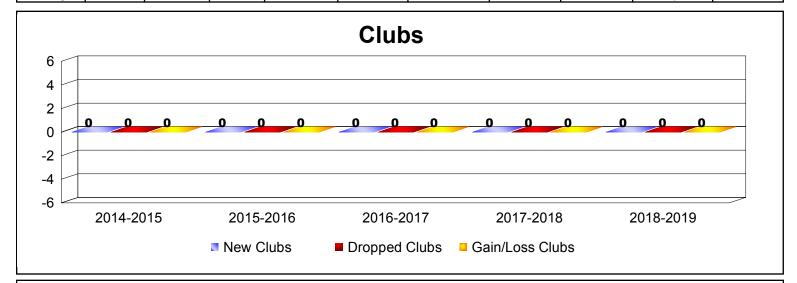


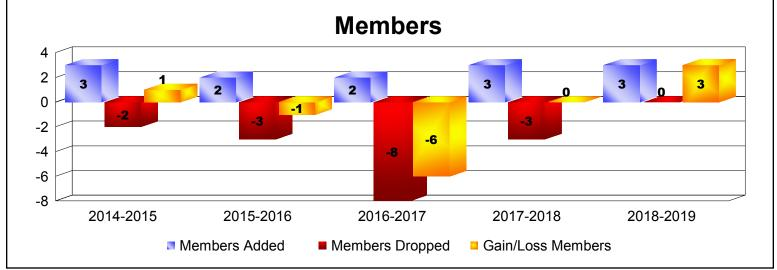


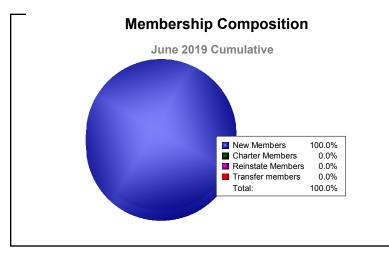
MBR0065 Page 1 of 2 10/3/2019 3:08:43PM

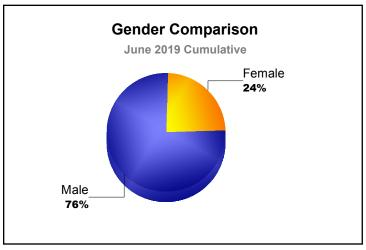
District 303 MACAO As of June 2019 Cumulative

Year	New Clubs	Dropped Clubs	Gain/ Loss Clubs	New Members	Charter Members	Reinstate Members	Transfer Members	Total Member Added	Total Members Dropped	Gain/ Loss Members
2014-2015	0	0	0	2	1	0	0	3	-2	1
2015-2016	0	0	0	2	0	0	0	2	-3	-1
2016-2017	0	0	0	2	0	0	0	2	-8	-6
2017-2018	0	0	0	3	0	0	0	3	-3	0
2018-2019	0	0	0	3	0	0	0	3	0	3
Average	0	0	0	2	0	0	0	3	-3	-1









MBR0065 Page 2 of 2 10/3/2019 3:08:43PM